

Montana Department of Transportation Bridge Bureau Approved Construction Equipment List

mdtacel@mt.gov

Make:	Komatsu		
Model:	WA380-3		
Equipment Type:	Wheel Loader		
Contractor Modifications:	none		
Inte	rstate Approval Conditions	Non-Inte	erstate Approval Conditions
Approval Type	crossing only	Approval Type	crossing only
Speed:	no restriction	Speed:	no restriction
Weight:	35,903 lb or less	Weight:	35,903 lb or less
Traffic:	approved with regular traffic	Traffic:	approved with regular traffic
Location Restrictions:	remain in painted lane	Location Restrictions:	remain in painted lane
Comments:		'	
Equipment configuration, weights, same time this equipment is on the	and specifications on following pages. Approval does not be bridge. Equipment must be empty while crossing.	ot apply to posted bridges. Other construct	tion equipment is not allowed to operate on or cross bridge at the

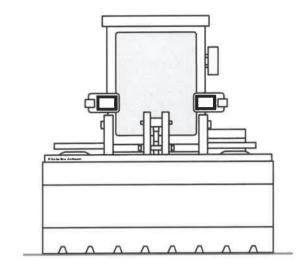


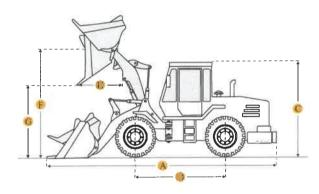
Equipment Types

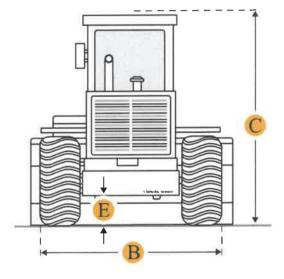
Manufacturers

Home Wheel Loader Komatsu WA380-3

Komatsu WA380-3 Wheel Loader







Units

Imperial

Metric

Dimensions

Bucket

G	Dump Clearance At Max Raise	9.6 ft in
	Bucket Capacity - Heaped	4.19 yd3
	Bucket Capacity - Struck	3.54 yd3
	Bucket Width	9.54 ft in
	Breakout Force	33300 lb

Dimensions

Ε	Ground Clearance	1.28 ft in
Α	Length With Bucket On Ground	26.14 ft in
В	Width Over Tires	8.85 ft in
С	Height To Top Of Cab	10.88 ft in
D	Wheelbase	10.5 ft in
F	Hinge Pin - Max Height	13.23 ft in
Н	Reach At Max Lift And Dump	3.84 ft in

Specifications

Engine	
Engine Make	2238
Engine Model	S6D108
Gross Power	187.8 hp
Displacement	436.4 cu in
Operational	
Operating Weight	35902.3 lb
Fuel Capacity	75.9 gal
Static Tipping Weight	27513.7 lb
Turning Radius	21.1 ft in
Tire Size	20.5-25-16PR
Transmission	
Number Of Forward Gears	4
Number Of Reverse Gears	4
Max Speed - Forward	19.6 mph
Max Speed - Reverse	20.2 mph