Driving with Roundabouts

Single Lane Roundabouts Truck Apron: Never walk across the circulating lanes accommodates the rear wheels of long vehicles to safely travel in a roundabout to **1**111(2)*** the center island. through the roundabout. Truck apron O Approaching vehicles 2 A must yield to A Yield line markings pedestrians in the **B** Center island crosswalk and to ШШ traffic in the C Raised splitter island roundabout. **D** Crosswalk

Image courtesy of Iowa Department of Transportation

- 1. SLOW DOWN when approaching a roundabout, and be prepared to stop.
- 2. LOOK TO THE LEFT as traffic flows in a counterclockwise direction. Yield to ALL vehicles already in the roundabout. They have the right of way-no matter which lane they are traveling in.
- 3. STAY IN YOUR LANE when entering a roundabout. Merge into the traffic flow when it is safe.
- 4. TRAVEL AROUND THE CIRCLE in a counterclockwise direction until you reach your desired street. Use your right-turn signal to exit the roundabout.

Other Vehicles

Large Vehicles need more space when navigating roundabouts, and smaller vehicles should drop back to allow the larger vehicle to complete travel through the roundabout.

If an Emergency Vehicle approaches, exit the roundabout immediately and then pull over.

Do not stop in the roundabout.

Driving with Roundabouts

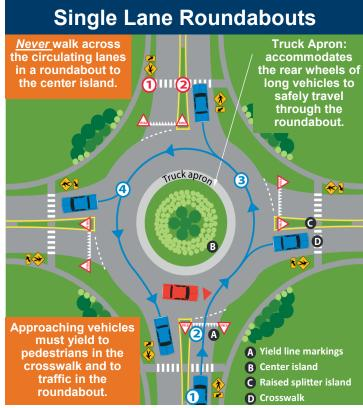
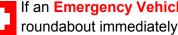


Image courtesy of Iowa Department of Transportation

- 1. SLOW DOWN when approaching a roundabout, and be prepared to stop.
- 2. LOOK TO THE LEFT as traffic flows in a counterclockwise direction. Yield to ALL vehicles already in the roundabout. They have the right of way-no matter which lane they are traveling in.
- 3. STAY IN YOUR LANE when entering a roundabout. Merge into the traffic flow when it is safe.
- 4. TRAVEL AROUND THE CIRCLE in a counterclockwise direction until you reach your desired street. Use your right-turn signal to exit the roundabout.

Other Vehicles

Large Vehicles need more space when navigating roundabouts, and smaller vehicles should drop back to allow the larger vehicle to complete travel through the roundabout.



If an **Emergency Vehicle** approaches, exit the roundabout immediately and then pull over.

Do not stop in the roundabout.



Bicycles and Pedestrians 👌




Pedestrians must cross at designated crosswalks.

Bicyclists are encouraged to walk their bikes and use pedestrian crosswalks for safety. If you are comfortable riding in traffic, ride on the roadway while obeying the same traffic rules as motorized vehicles. Clearly signal your turning intentions.

Multi-Lane Roundabouts Truck Apron: MULTI-LANE accommodates **ROUNDABOUTS** the rear wheels of follow the same long vehicles to guidelines as single safely travel lane roundabouts. through the roundabout. Truck apron As with any intersection, select the lane you need to LEFT LANE RIGHT LANE travel in based on your desired street destination. Typical lane control sign

Image courtesy of Iowa Department of Transportation



Alternative accessible formats of this document will be provided on request. Persons who need an alternative format should contact the Human Resources and Occupational Safety Division, Department of Transportation, 2701 Prospect Avenue., PO Box 201001, Helena, MT 59620. Telephone 406-444-9229. Those using a TTY may call 1(800)335-7592 or through the Montana Relay Service at 711

This document is printed at state expense. Information on the cost of producing this publication may be obtained by contacting the Department of Administration.

Bicycles and Pedestrians



Pedestrians must cross at designated crosswalks.

Bicyclists are encouraged to walk their bikes and use pedestrian crosswalks for safety. If you are comfortable riding in traffic, ride on the roadway while obeying the same traffic rules as motorized vehicles. Clearly signal your turning intentions.

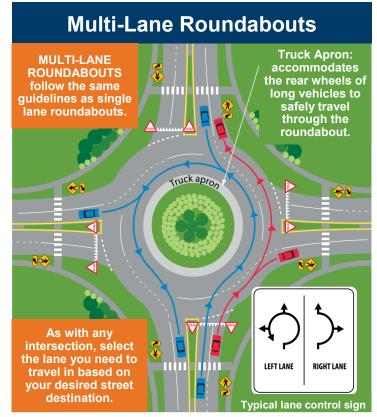



Image courtesy of Iowa Department of Transportation



Alternative accessible formats of this document will be provided on request. Persons who need an alternative format should contact the Human Resources and Occupational Safety Division, Department of Transportation, 2701 Prospect Avenue., PO Box 201001, Helena, MT 59620. Telephone 406-444-9229. Those using a TTY may call 1(800)335-7592 or through the Montana Relay Service at 711

This document is printed at state expense. Information on the cost of producing this publication may be obtained by contacting the Department of Administration.